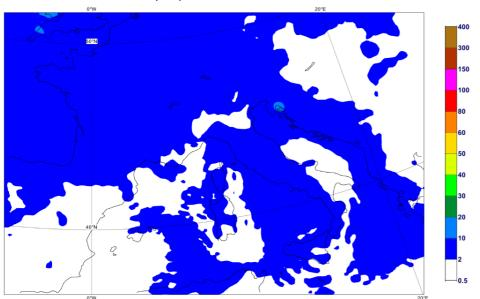
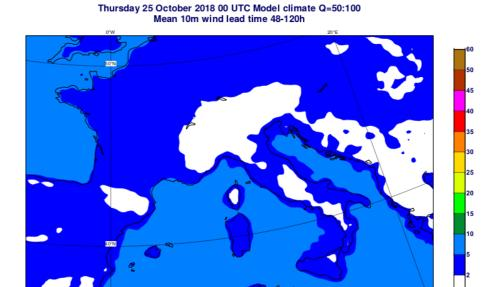
# **Model climate**

## **Precipitation**

## Mean 10m wind

Thursday 25 October 2018 00 UTC Model climate Q=50:100 Total precipitation lead time 48-120h

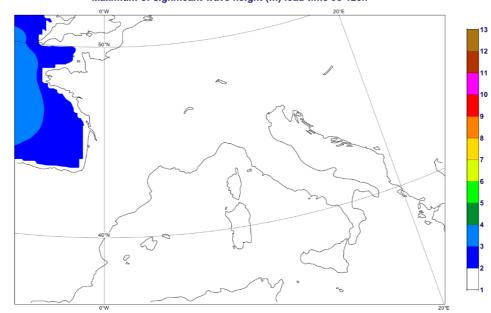




# **Significant Wave height**

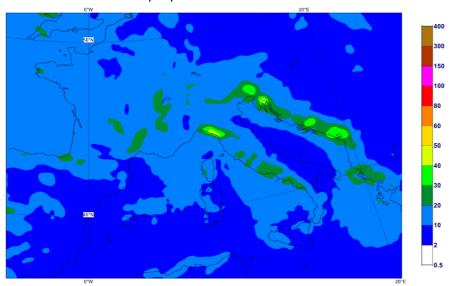
Thursday 25 October 2018 00 UTC Model climate Q=50:100 Maximum of significant wave height (m) lead time 96-120h

50:100 model climate



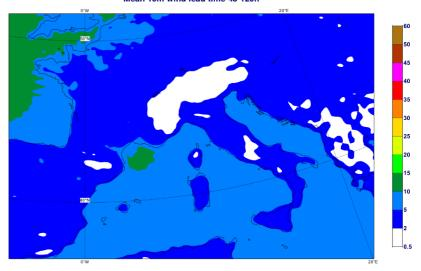
## **Precipitation**

Thursday 25 October 2018 00 UTC Model climate Q=75:100 Total precipitation lead time 48-120h



#### Mean 10m wind

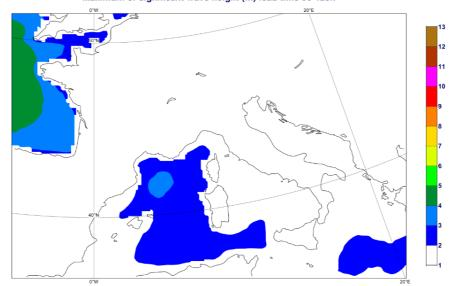
Thursday 25 October 2018 00 UTC Model climate Q=75:100 Mean 10m wind lead time 48-120h



# **Significant Wave height**

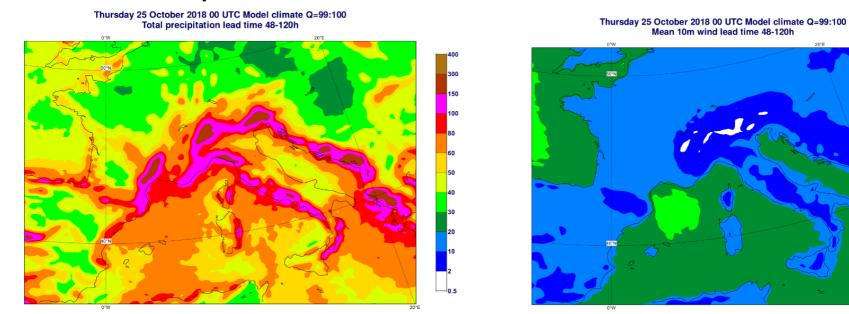
Thursday 25 October 2018 00 UTC Model climate Q=75:100 Maximum of significant wave height (m) lead time 96-120h





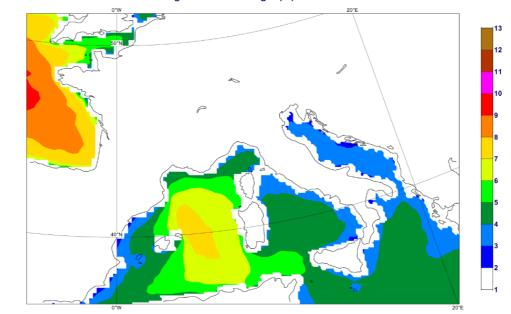
# **Precipitation**

## Mean 10m wind



# **Significant Wave height**

Thursday 25 October 2018 00 UTC Model climate Q=99:100 Maximum of significant wave height (m) lead time 96-120h



99:100 model climate